

# MEDEA















R

# Tradition, Innovation and Excellence

Our airbrush range is worthy of your attention: it has been chosen by some of the top and renowned artists in the world.

Artists trust IWATA because they know they can find in our products the quality they are expecting.

In order to help them express their ideas and emotions, we produce and distribute the most innovative high quality airbrushes, designed and tested by artists for artists.

While all Iwata products are designed and manufactured to the highest standards without compromise, each series has a distinct advantage for different types of applications.









# iwata ک Eclipse

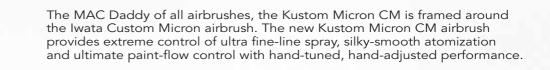
Ultimate Versatility, Reliability and Performance



Quality, Performance and Value



Kustom painting takes pole position with the new Iwata Kustom airbrush series that sports large cups and shines in atomizing solvent-based paints. Teflon packing, large cups, pre-set handles and taller triggers distinguish these airbrushes as Kustom.



Kustom Micron CM

#### • 0.23 mm nozzle "Matched Head System"

- Teflon needle packings
- Large 1/2 oz. (14ml) gravity fluid cup
- Taller trigger for extreme control of trigger action and paint flow
- Pre-set handle

HP095986

HP095962

- MAC valve for precise air pressure control
- Pistol-Grip Filter included

Triggering the passion of spray-gun users, the Kustom Revolution TR airbrush proves easy to use. The long trigger provides commanding control of the airbrush spray.

#### **Kustom Revolution TR**

- 0.30 mm nozzle
- Teflon needle packings
- Large 3/4 oz. (21ml) gravity fluid removable cup
  - Spray-gun trigger design
  - Pre-set handle
  - Pistol-Grip Filter included

#### Pistol-Grip Filter included

Every Iwata Kustom Series Airbrush features the Iwata Pistol-Grip Filter.







For the elite professional who demands precise and accurate control of very detailed spraying, the Custom Micron Series is built to be the "best of the best," hand-tested and adjusted by the world's leading airbrush technicians.



#### **Custom Micron Head System Superb Performance**

The unique feature of the hand-matched head system means all of the parts in the head are assembled, tested and adjusted until the spray characteristics are as perfect as an airbrush can be. Available only as a set, the head systems can be interchanged for maximum reliability and ultimate performance. Spare head systems can be purchased to ensure the Custom Micron will always spray to its fullest potential.

The unique test spray pattern is included with all Custom Micron Series and High Performance Series Airbrushes.







- The same features of the Custom Micron B except it has a 1/8 oz. (3.5 ml) side-feed cup, which is engineered for right- and left-handed use
- Because it is side-fed, a view directly over the top of the airbrush allows for up-close, fine detail work
- For larger artwork, the Custom Micron versatility is enhanced by an optional 1/4 oz. (7 ml) side-feed cup, 1/2 oz. (14 ml) gravity-feed cup or a 1 oz. (28 ml) siphon bottle





Featuring the ultimate in air control directly at the nozzle with Iwata's new Micro Air Control (MAC) Valve Technology, the Hi-Line Series is designed for artists who need extreme control of detailed spraying. The Hi-Line Series is now made with Teflon needle packing, a dual-purpose cutaway, pre-set handle and one-piece auxiliary lever/needle chucking guide.



#### Micro Air Control (MAC) Valve

A breakthrough technology, the Micro Air Control (MAC) Valve enables infinite control of the airflow at the head of the airbrush, which is different than just regulating the air pressure at the compressor.

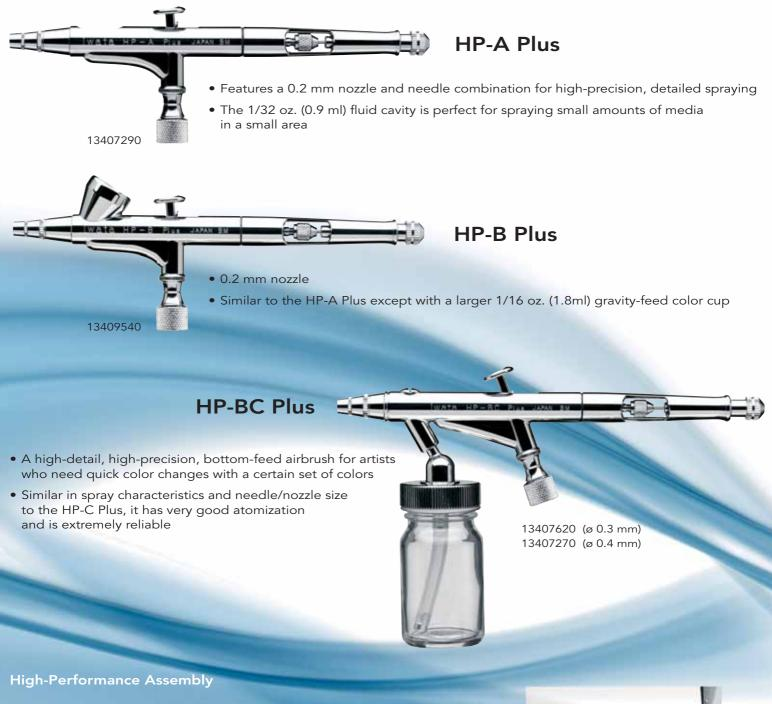
- Lets users spray a coarse stippling effect to full atomization with a quick turn
- For fine line or detailed work, it can be adjusted to create the optimum airflow for maximum control of the paint output
- By fully opening the MAC Valve, the airbrush can quickly be cleaned during color changes or for wide background spraying







Renowned as the professional's workhorse, the popular High Performance Series has just been pumped up with these inspired new features: Teflon<sup>™</sup> needle packing, a dual-purpose, cutaway and pre-set handle and a one-piece auxiliary lever/needle-chucking guide.



Each nozzle is precisely made on the industry's most sophisticated machinery. They are hand tested to assure accurate control and fine atomization of the spray, and they are self-sealing, which eliminates the need for messy sealers. Unlike conventional brass nozzles, steel alloys are more durable and resist damage from harsh chemicals.



# iwata J Eclipse

### Ultimate Versatility, Reliability and Performance

The multi-purpose, high-paint-flow, high-detail airbrushes of the Eclipse Series cover a wide range of uses. Commonly used to spray premixed or heavier paints, they are well suited for uses demanding precise control of spray when applying moderate-to-large amounts of paint to a variety of surfaces and to various-sized areas. The Eclipse Series has established a new benchmark for excellence in an all-purpose airbrush.

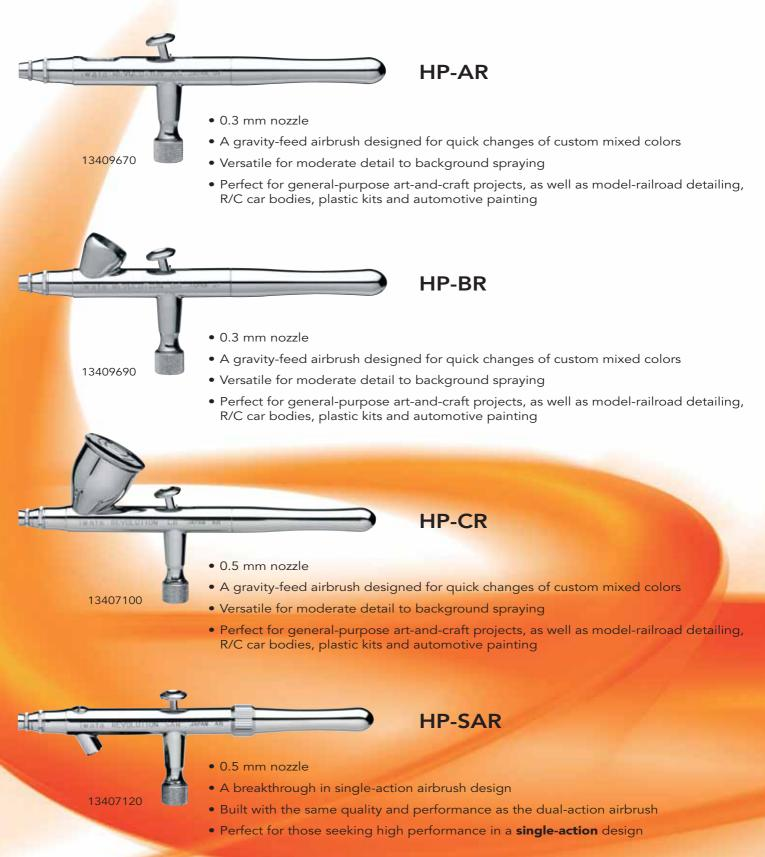






#### Quality, Performance and Value

Start off airbrushing with the industry leader - Iwata. Made for users at all levels, the Revolution Series features top-of-the-line airbrushes at great value. With breakthrough technology and performance, these airbrushes outperform all others in their price range.





# iwata compressors

Now available for the beginning or casual airbrush user, Iwata Studio Series Compressors utilize the latest technology to fulfill your every airbrushing need. It has never been easier to start with Iwata since all Studio Series Compressors are sold complete with fittings, filters, airhoses and an adpater to fit any airbrush.

Intelligent Power: Featuring Iwata's Smart Technology, the Smart Jet Pro compressor is perfect for the occasional and professional artist doing general airbrush applications. It's powerful, compact, reliable and quiet.



Featuring the powerful twin-pump, 1/6 Hp motor, the Power Jet Pro compressor is equipped with twice the features of the Power Jet Lite like two air pressure regulators for precise adjustment of airflow at two individual workstations. Built with Iwata's Smart Technology, it automatically shuts off when not in use. Economically priced, the Power Jet Pro has a 2 litre tank reservoir and delivers all the power necessary for use with the high-paint-flow, multi-purpose Iwata Eclipse airbrush and the new Eclipse G6 pistol grip airbrush. Like all Iwata Studio Series compressors, the Power Jet Pro comes complete with an airhose and adapters so it can hook up to any brand of airbrush.





15956440

#### **IS 50 SILVER JET**

Powerful, compact, reliable and quiet, the Silver Jet is a single-person, light-duty, entry-level compressor. It features working pressure adjustable from 10-18 psi, perfect for cosmetics, tanning, hobbies/models, fingernail painting, bakery and general airbrushing. The Silver Jet includes a coiled airhose, Iwata Pistol-Grip Filter, pressure adjustable knob, handle, airbrush holder, pressure gauge and convenient airhose connector.



- Zero-maintenance, oil-less piston air compressor
- Built-in airbrush holder
- Extra hose for enhanced moisture separation
- Moisture filter also prevents pulsation
- Mounted air pressure gauge
- Bleed valve airflow adjustment to lower air pressure
- High-strength polyurethane hose fits Iwata airbrushes
- On/off switch
- Size: 10 x 7 x 6 in. (25 x 18 x 16 cm)
- Smart Jet Technology



15956190





IS096181

## IS 875 SMART JET PRO

- Zero-maintenance, oil-less piston air compressor
- Built-in airbrush holder
- Protective Outer Case
- Moisture filter with Air Regulator and Gauge (also prevents pulsation)
- Bleed valve adjustment to release moisture
- High-strength polyurethane hose fits Iwata airbrushes
- On/off switch
- Size: 10.5 x 12 x 6 in. (26.5 x 31 x 15.5 cm)
- Smart Jet Technology

## **IS 875 HT**

- Motor: 150 W
- Max. pressure: 4,2 bar
- Air delivery: 23 L/min
- Weight: 5,5 Kg
- Size: 28 x 16 x 27,5 cm
- 3 m air hose (HPA-BH32)
- Smart Jet Technology

## IS 925 POWER JET LITE Adjustable pressure regulator

- Moisture filter
- Strong protective outer case
- Built-in airbrush holder
- Size: 10.5 x 12 x 6 in. (26.5 x 31 x 15.5 cm)
- Smart Jet Technology
- 2X Sprint Jet Power



iwata studio series

15956130

## **IS 925 HT**

- Motor: 220 W
- Max. pressure: 4,2 bar
- Air delivery: 39 L/min
- Weight: 7,1 Kg
- Size: 28 x 16 x 33 cm
- 3 m air hose (HPA-BH32)
- Smart Jet Technology
- 2X Sprint Jet Power



#### IS 975 POWER JET PRO

- 2 litre air storage tank
- Zero pulsation
- Air reserve for spraying at higher air pressures
- Typically, stored-air normally cools, which is better for maximum moisture separation
- DUAL Adjustable pressure regulators
- DUAL Moisture filters
- DUAL Mounted pressure gauges
- DUAL Quick disconnect ports
- DUAL Built-in airbrush holders
- Strong protective outer case
- Size: 13 x 9 x 7 in. (33 x 23 x 18 cm)
- Weight: 11.9 kg
- Smart Jet Technology
- 2X Sprint Jet Power

#### **IS 975 MB**

Iwata Compressor IS 975 Power Jet Pro Studio Series with Mobile Case.

- Motor: 125 W
- Max. pressure: 5,5 bar
- Air delivery: 34 L/min
- Weight: 14 Kg
- Size: 36 x 20 x 64 cm
- 3 m air hose



IS096280

Smart Jet Technology

- Compressor shuts itself off automatically when not in use
- Less heat-related moisture build-up
- Produces full-capacity air on demand
- Reduces running time
- Less motor wear means longer compressor life
- Inherently quieter in public environments



#### 2x Sprint Jet Power

- Zero-maintenance, oil-less piston compressor
- Powerful 1/6-hp motor
- Airflow 1.2 CFM (34pmM)